

MONTHLY MEMBERSHIP PROGRESS REPORT

Multiple District 30

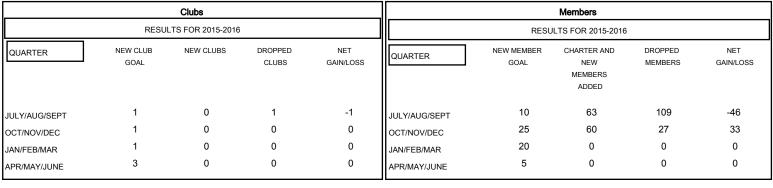
Results as of: 11/30/2015

LOCATION: MISSISSIPPI

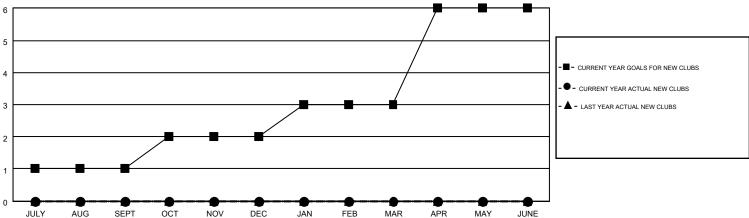


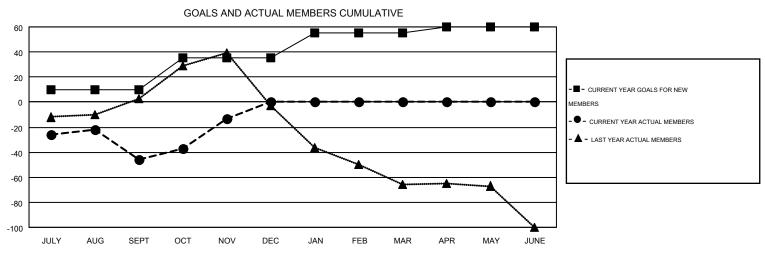
HARVEY WHITLEY

\sim	N /	1	CA	1
(7	IV/		ι.Α	









DROPPED CLUBS: 1		50 CLUBS OF 111 ADDED 1 OR MORE NEW MEMBERS	GENDER DISTRIBUTION MALE 1,808 (73.59%)		
DROPPED MEMBERS			FEMALE	649 (26.41%)	
DECEASED CLUB CANCELLED OTHER	9 8 119	CLICK HERE FOR HEALTH ASSESSMENT DATA	FAMILY UNIT MEMBERS HEAD OF HOUSEHOLD		345 170
TOTAL	136		NON-HEAD OF HOUSEHOL	D	175